

TECHNICAL PRODUCT INFORMATION

TATE

WALL MOUNTED BASIN/BATH MIXER 180MM

FEATURES & BENEFITS

- Suitable for mains pressure only (up to 500kPa)
- 35mm quality European cartridge
- · PVD coated finish, except chrome
- · Available in 180mm and 220mm reach
- Suitable for left or right-handed installation
- · Designed in NZ
- · Watermark certified
- 10 year warranty & lifetime extension available
- *5 year limited warranty on product finish







Chrome | TBFC-S



Brushed Gold TBFBG-S



TBFMB-S



TBFBN-S



Brushed Gunmetal TBFGM-S



Brushed Bronze TBFBBZ-S



Black Gloss Black TBFMB-GB-S



Black Brushed Nickel TBFMB-BN-S



Black Brushed Gunmetal TBFMB-GM-S



Black Brushed Gold TBFMB-BG-S



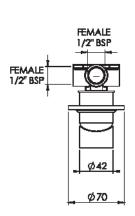
Brushed Nickel Black TBFBN-MB-S

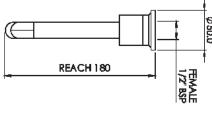


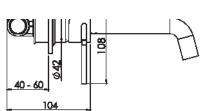
Brushed Nickel Brushed Gold TBFBN-BG-S



Brushed Bronze Black TBFBBZ-MB-S









WHEN INSTALLED AS BASIN MIXER