INSTALLATION GUIDE

TATE AERLUX® SINGLE SPRAY SLIDE SHOWER

SYSTEM REQUIREMENTS

To ensure the optimum performance and customer satisfaction please adhere to the following:

• Flush out all pipe work prior to installation.

• Installation should comply with relevant local authority requirements.

	MINIMUM		MAXIMUM
Operating Pressures	Hot	Cold	500kPa (72.1)
	70kPa (10.2psi)	70kPa (10.2psi)	
Operating Hot Water Temperatures	55° C		60° C
Operating Cold Water Temperatures	5° C		N/A

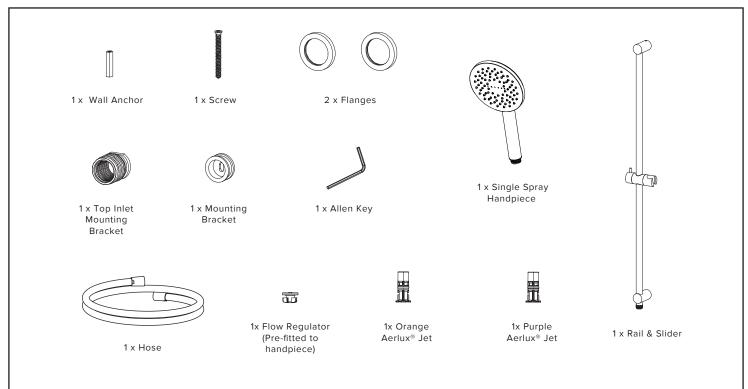
FELTON

Fail

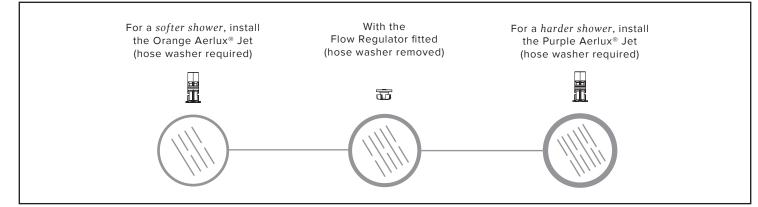
Failure to comply with the above will void warranties

▲ AS/NZS 3500.1 states that pressures above 500kPa can cause damage from water hammer, reduce the life of appliances, taps & fittings, cause excessive noise in the system and recommend that a pressure limiting valve (PLV) be fitted.

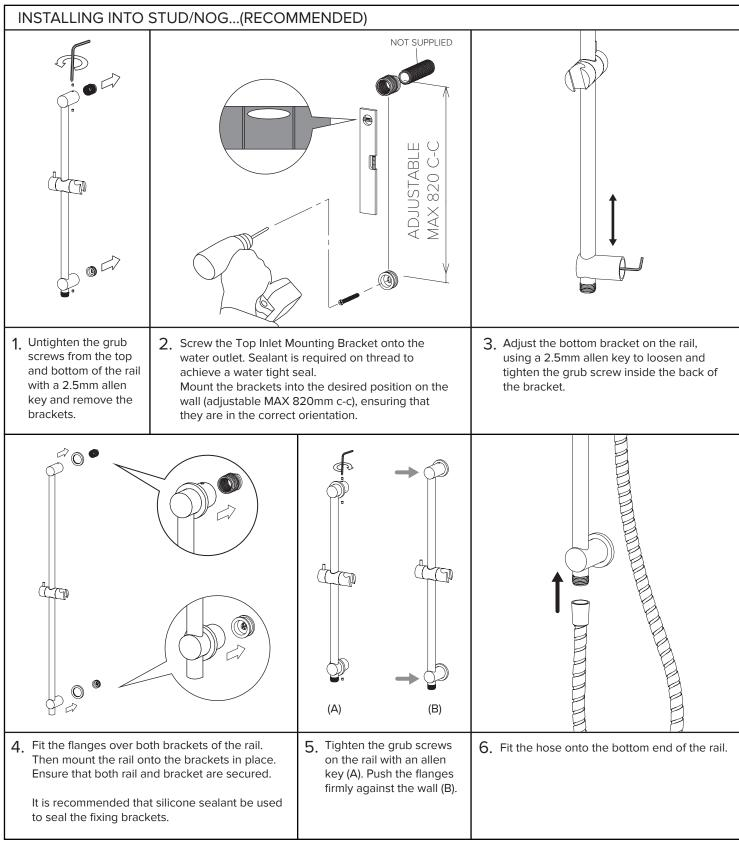
WHAT IS IN THE PACK

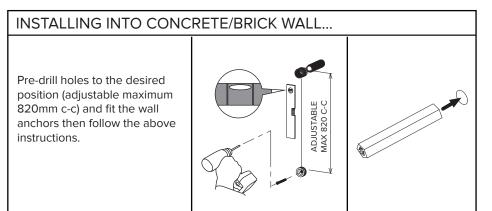


CHOOSING THE AERLUX® JET

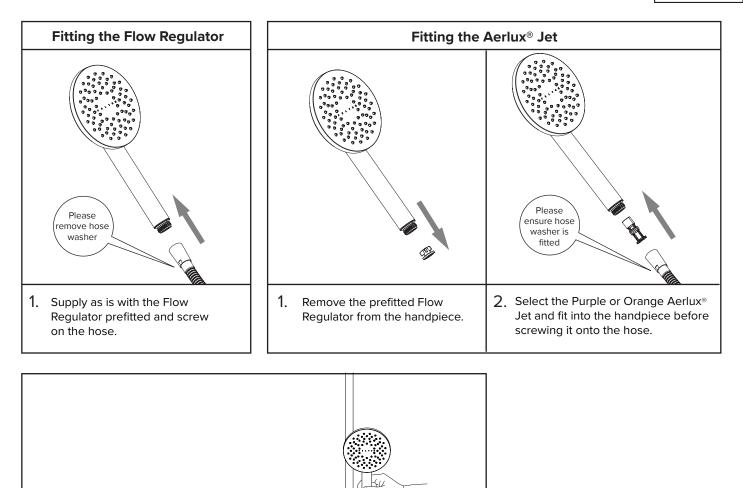


HOW TO INSTALL





FELTON



Fit the handpiece onto the slider.

Warranty, Maintenance and Care YOUR COPY TO KEEP

FELTON

Felton Industries Limited guarantees this product to be free from defects in materials and workmanship for a period of five (5) years from the date of purchase. This warranty is effective for 5 years from the date of purchase and covers supply of replacement parts only, not including installation. You must retain proof of purchase of the product (such as an invoice or receipt) and provide this to Felton on request. This warranty is for manufacturing defects only and does not cover any damage to product due to abuse, negligence or improper installation. This warranty is provided to persons who are a "consumer" under the Consumer Guarantees Act 1993 only and for use in domestic/residential dwellings only (not for commercial use).



At no stage should plated surfaces be cleaned with cleaning agents that contain a corrosive acid or a scouring additive. Plated surfaces should be cleaned with liquid detergent or soap and water. Any damage caused through the use of an unsuitable cleaner will not be covered by warranty. This warranty is subject to any other rights or remedies that you may have under the Consumer Guarantees Act 1993 (or any other applicable legislation) and to Felton's Terms of Trade.

Please fill in the details below, attach your receipt to this installation guide and keep as your proof of purchase. Purchased at:

Date of purchase:

For technical assistance please ring: 0800 743 358 or (09) 528 0810

Felton Industries Limited

8 Farmhouse Lane, Saint Johns, Auckland 1072 New Zealand

www.felton.co.nz 290224JC